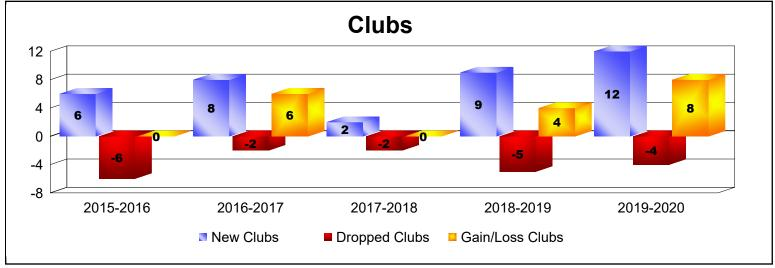
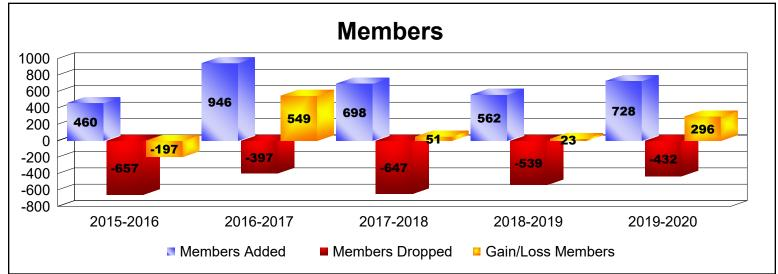
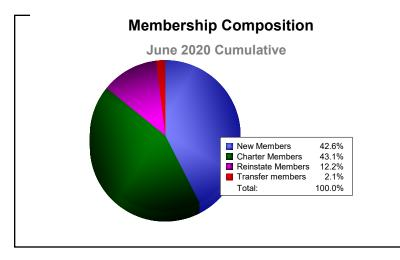
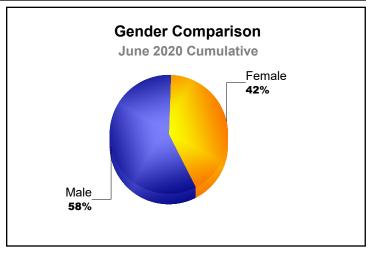
District 321B1 As of June 2020 Cumulative

Year	New Clubs	Dropped Clubs	Gain/ Loss Clubs	New Members	Charter Members	Reinstate Members	Transfer Members	Total Member Added	Total Members Dropped	Gain/ Loss Members
2015-2016	6	-6	0	266	162	29	3	460	-657	-197
2016-2017	8	-2	6	568	292	65	21	946	-397	549
2017-2018	2	-2	0	485	103	98	12	698	-647	51
2018-2019	9	-5	4	228	256	60	18	562	-539	23
2019-2020	12	-4	8	310	314	89	15	728	-432	296
Average	7	-4	4	371	225	68	14	679	-534	144









MBR0065 Page 1 of 1 7/7/2020 3:42:50AM